Лингвистический класс.

Материалы для собеседования будущих первоклассников с целью распределения по группам.

Part 1. Вопросы личного характера.

What is your name? How old are you? When is your birthday? What was the weather on your birthday?
Where do you live?
Do you have a brother or sister? What is your mother's name / pet's name / teacher's name?
Do you help your mother/ father/ brother? What do you do?
Why are you big and strong?
What can you do?
Can you read/run / jump/crawl/wiggle/fly...)?
Why are you reading a book?
What poem do you like the most? Why?
Where did you go yesterday?
What did you do last weekend?
What do you love to do on the playground / at home?
What will you do tomorrow?

Part 2. Вопросы по картинкам.


What day is it today?
What's it like outside today? Is it rainy/snowy/windy/ cloudy?
What do you see?
What is this? Is this a bathroom/school...? Is this a crayon/eraser/pencil...?
Who lives on the farm? Can you see a crow/beetle/goat/fly/sheep?
Have you ever seen a flying cow / a hen that plays with a ball/ a pig that wears boots?
What numbers do you see? How many fruits /vegetables/ do you see?
Where is...?
What do firefighters do? Have you ever seen the fire? Do you want to be a firefighter?
Who is smaller than a swallow? Who is bigger than the bee? Who is the smallest?
What are they doing?
What are you doing now?
Whose pencils /gloves/ are these?
Who wants to be a doctor?
Where are they? Are they in the yard?

How many things are in the bag? How manydo you see? What shapes do you know? Look around. What shapes do you see? How many posters / windows do you see in the classroom? Are there more than one? Name 2 big things and 2 small things you see around. Are starfish different or the same?

Why am I smiling?

Part 3. Послушай и раскрась, напиши.

Послушай учителя и раскрась названный предмет нужным цветом.




blue pencil red book yellow pencil case green backpack orange rubber

Послушай учителя и раскрась нужное количество яблок нужным цветом.

five yellow apples


two red apples

one orange apple



Послушай учителя. Обведи картинки, которые называет учитель.

1. An umbrella 2. Sun 3.six balls 4. a jacket 5. a frog 6. a bus driver 7. two planes 8. three apples



Послушай учителя. Соедини линией рисунки.

A sister is in the bathroom. A father is in the living room. A grandmother is in the bedroom. A brother is in the kitchen.











Part 4. Прочитай рассказ вслух и ответь на вопросы по тексту.

It is a puppy. The puppy is white. Its name is Bear. It is three. It lives in the doghouse. Bear is not big but smart, strong and brave. It can play, run and swim. Bear like eating cookies and apples.